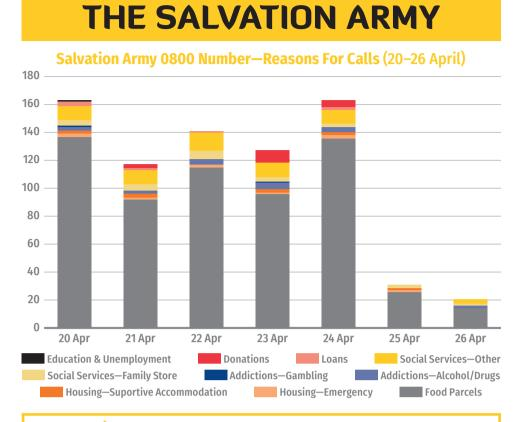

# COVID-19 Social Impact Dashboard

#### 08 May 2020



**\$3.38 MILLION** raised through The Foodbank Project (as at 06 May 2020)



## **INCOME SUPPORT**



120

110

100

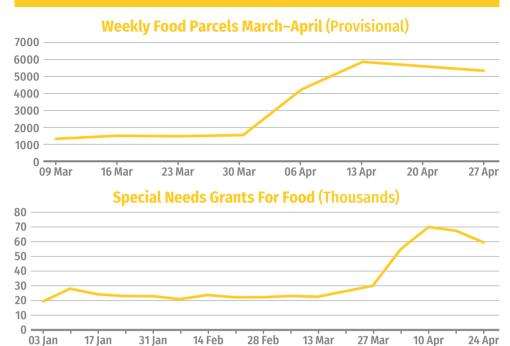
90

80

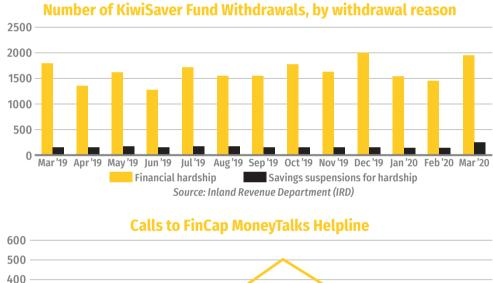
Income Shortfall: Example Benefit Households (estimate April 2020)



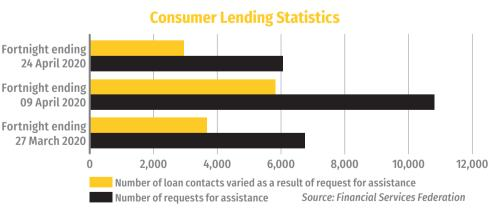
#### **FOOD SECURITY**



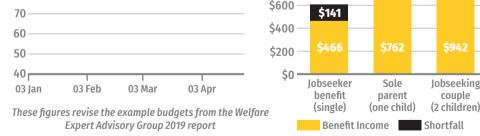
### **FINANCIAL HARDSHIP**







INCOME



We welcome your comments on this Dashboard series. Please contact the authors at **social.policy@salvationarmy.org.nz** 

Keep up to date with the Dashboard series at **salvationarmy.org.nz/covid19report** 

ISSN 2703-5077



#### Social Policy & Parliamentary Unit Working for the eradication of poverty in New Zealand

www.salvationarmy.org.nz/socialpolicy

Te Ope Whakaora

#### HOUSING

#### Pre COVID19 Housing Situation in New Zealand

People on the waiting list for a social house	15,736
Households in a transitional housing placement	3048
Housing under construction through Government programmes	3711
Households receiving Accommodation Supplement support payments	318,096
Households in public housing	69,408
Number of Public Housing available in New Zealand	70,738

Source: MSD, HUD, Homes